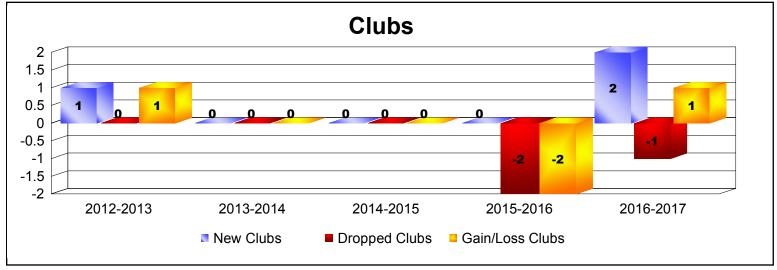
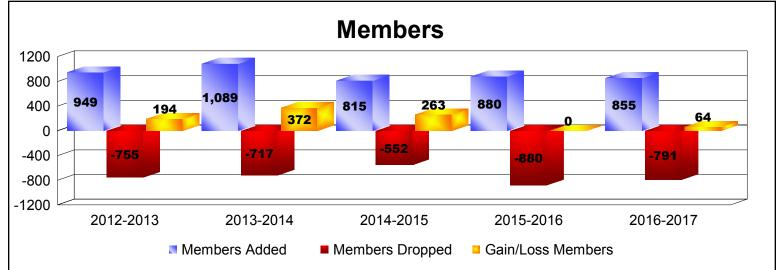
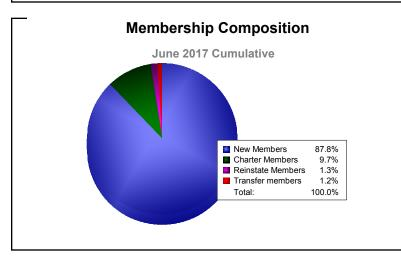
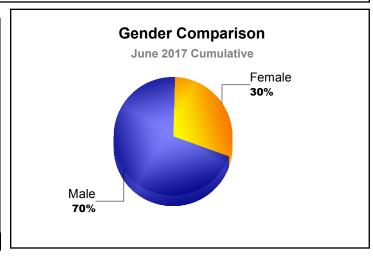
District 300C2 As of June 2017 Cumulative

Year	New Clubs	Dropped Clubs	Gain/ Loss Clubs	New Members	Charter Members	Reinstate Members	Transfer Members	Total Member Added	Total Members Dropped	Gain/ Loss Members
2012-2013	1	0	1	848	32	59	10	949	-755	194
2013-2014	0	0	0	1051	8	17	13	1089	-717	372
2014-2015	0	0	0	796	1	11	7	815	-552	263
2015-2016	0	-2	-2	848	0	28	4	880	-880	0
2016-2017	2	-1	1	751	83	11	10	855	-791	64
Average	1	-1	0	859	25	25	9	918	-739	179









MBR0065 Page 1 of 1 7/21/2017 12:50:03PM